



PALLETS & TROLLEYS







TECHNOVISION ENGINEERS PVT. LTD.

Pioneers in Lean Manufacturing Solutions

TEPL is one of the leading manufacturer of material handling equipments. The core focus of the company lies in superior quality and excellent customer service. With expertise in the industry and constant innovation in the industry, the company also undertakes turnkey projects with design, manufacturing, supply, erection and commissioning activities. The company is one of the front runners in **Lean Manufacturing Solutions** in India with an ISO 9001-2015 certification. The production house has the capability to conduct in-house R & D and the company possesses exceptional talent for designing in terms of manpower, knowledge and technology. The company owns two manufacturing set-ups and total area of 28000 sq. ft. with all manufacturing and design equipments. TEPL is known to deliver state of the art contemporary designs with their range of material handling equipments.

Our Journey

- Beginning of a fascinating journey of technical expertise with machinery activity using just 100 sq. ft. of space in MIDC Bhosari, Pune.
- The striking start of manufacturing trolleys and pallets in Chinchwad, Pune, which led to an expansion of space to 3500 sq. ft.
- 2004 In order to widen horizons, the company was officially registered as a Pvt. Ltd. Company.
- With a vision of expansion, relocated headquarters & main production unit at Chikhali MIDC, Pune, with a large space of 16,500 sq. ft.. Also ventured into designing and manufacturing of Unit Handling Conveyor Systems.
- The efforts of the company were recognized and the company was awarded ISO 9001 certification.
- 2008 Success followed and the company invested to set up a new factory.
- 2010 Registered under D & B, D-U-N-S.
- 2011 The awards and accolades kept pouring in. The company was awarded ISO 9001:2008 by TUV.
- The growth curve became stronger and Technovision Engineers established a new company called **Techno Pipes** and **Joints.**
- 2012 In order to tap wider market, the company entered the business of Hydraulic Equipment Manufacturing.
- 2014 With newer technical expertise and innovations, renewed ISO 9001:2008 by TUV.
- The development continues with the introduction of design and manufacturing of Vertical Reciprocating Conveyor.
- 2017 With newer technical expertise and innovations, renewed ISO 9001:2015 by TUV.

Enter the world of solutions that lies on the next pages.

TECHNO PIPES & JOINTS SYSTEM

Technovision PJS Will Promptly Implement Your Ideas, Giving You The Expected Instant Effects

Technovision Pipe Joint System is an ideal material handling system that is wisely designed for all industries' material handling needs. It is smart, dynamic and flexible. It can make various types of production of racks, trolleys, productions cell tables, viewing boards and gravity flow racks. In fact, the usage of pipe & joints system is limitless, add in your idea today!

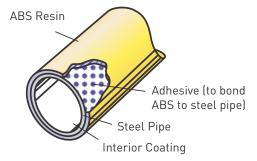
- Simple and easy modification.
- High safety and very simple fitting, no need of welding.
- Simple assembly and easy production without special skills.
- Durable cleanliness due to coating with ABS resin.
- Easy handling of the assembled structure due to its light weight.
- Continuous improvement activities are possible.
- No need to equip special facilities for manufacturing.











TECHNO pipe is steel pipe with ABS resin coated on the outer surface. An adhesive bonds the resin to the pipe preventing separation. The inner surface is treated with a non-corrosive coating.

ABS COATED PIPE (STANDARD PIPE)





- Various colors
- Low cost
- Easy to cut

Avoid using the Pipes near and around solvents or oils.

ANTISTATIC COLOR PIPE / CONDUCTIVE PIPE





Avoid using the Pipes near and around solvents or oils.

• Antistatic Color Pipe

Surface Resistance : $10^8 \Omega \sim 10^{11} \Omega$


Colors: Grey/Ivory


• Conductive Pipe

Surface Resistance : $10^3 \Omega \sim 10^6 \Omega$

 ${\tt Color}: {\tt Black}$

STAINLESS STEEL PIPE





- Hligh strength and Durability
- High surface resistant to scuffing
- Conductive
- High resistant to oil and chemicals

PIPES



Product Code	Thickness (Steel)
TP-1	1t
TP-1.4	1.4t
TP-2	2t



Product Code	Thickness (Steel)
TCP-1	1t
TCP-1.4	1.4t
TCP-2	2t



Product Code	Thickness (Steel)
TAP-1	1t
TAP-1.4	1.4t
TAP-2	2t



Product Code	Thickness (Steel)
TSL-1	1t
TSL-1.4	1.4t
TSL-2	2t



Product Code	Thickness (Steel)
TSS-0.9	0.9
TSS-1.1	1.1









METAL JOINTS COMPONENTS

SURFACE TREATMENT

ITEM	COLOR	TREATMENT	MATERIAL
ВК	BLACK 	Black ED Coating	
SV	SILVER	Chrome Plating	DD1079
NI	NICKEL	Nickel Plating	

BLACK ED COATED





































NICKEL CHROME PLATED



























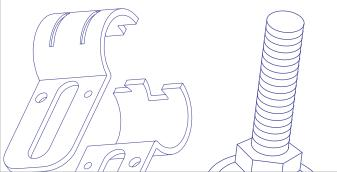


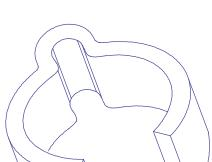


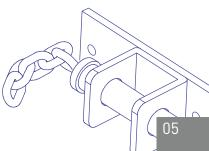












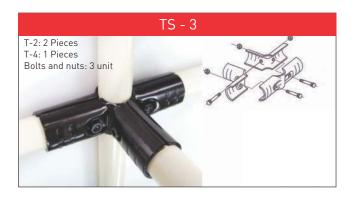


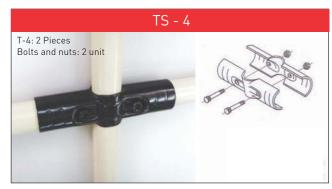
METAL JOINTS SETS

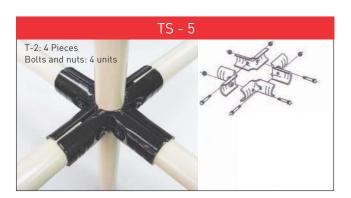
JOINTING METHODS





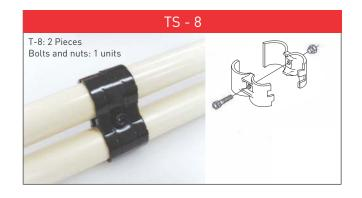


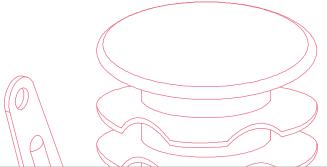












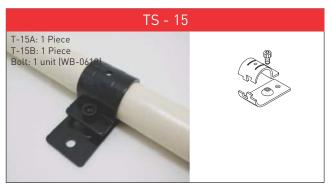


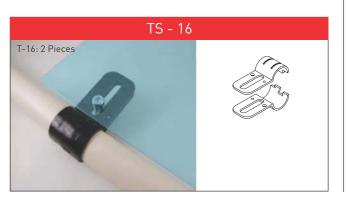
JOINTING METHODS





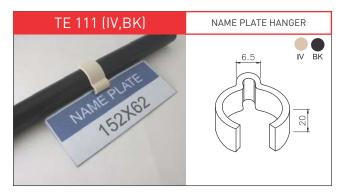







PLASTIC JOINTS








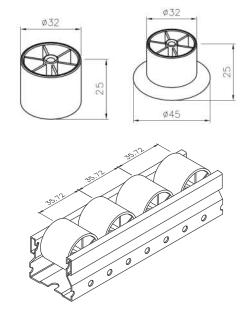




PLACONS

40 SERIES

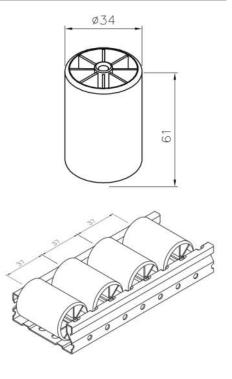




Roller Material - Delrin

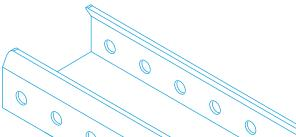
PLACON 80 SERIES





Roller Material - Delrin







ROLLER TRACK MOUNT BRACKET











ACCESSORIES



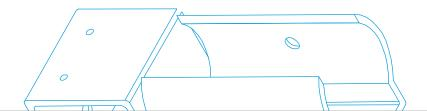


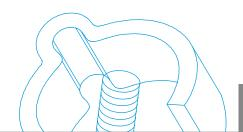
SLIDE PIPE MOUNTS

SLIDE BRACKET









ACCESSORIES

ADJUSTERS















TAG HOLDER

















BOARDS / SHEETS








BAKELITE



HDDE



PLASTIC CORRUGATED SHEET



GENERAL MAT



ESD MAT



NON OVEN FABRIC




MDF



PB BOARD



PLY WOOD



FOAM (SPONGE)

PROTECTION HOSES



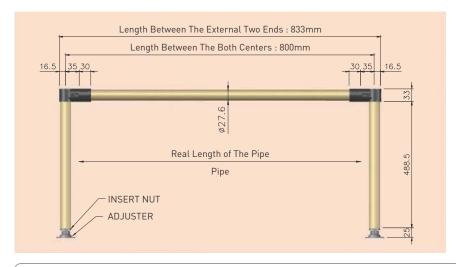
MANUFACTURING PROCESS

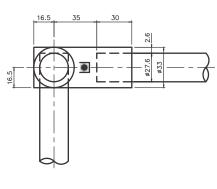
In order to manufacture pipe & joints' materials, piling-up vehicles, piling-up stand and sliding rack, etc as per customer's purpose and concept. Its necessary to keep sequence and check points as follows;



CALCULATING THE LENGTHS OF PIPES

How to calculate practical length of pipe is mentioned as below in consideration of length of pipe to be inserted into joint. Take into consideration length between the centers of two pipes. calculate practical pipe's length.



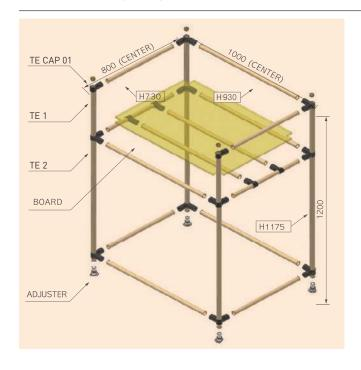


Horizontal	800	- Length between the two centers
Calculating	-70	- Total length between each end and of the
The Lengths		pipe and each center of the joint (35mmx2)
	730	- The practical length of the pipe to be cutted

Vertical	800	- Length between the two centers
Calculating	-25	- Length between the end of pipe and the end of adjuster
The Lengths	16.5	Length between the center and the surface of joint
	522	- The practical length of the pipe to be cutted

TECHNICAL SPECIFICATIONS

AN EXAMPLE OF A SHELF



- The under mentioned picture is a real drawing of the structure indicating pipe's length and composed factor of joints
- The sizes of structure: 800(Width) X 1000(Length) X 1200(Height) (H means real length of pipe)

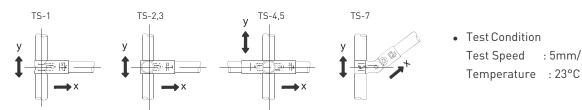
CAPACITY

PIPES & JOINTS

Like other materials such as steel and SUS, the strength of **TECHNO**PJS structures rely on the design and assembly techniques. In case of establishing structures with TECHNOPJS, proper strength to fit its utility objective and safety must be considered to design.

MAXIMUM HOLDING STRENGTH OF JOINTS

Max. Holding strength of **TECHNO**PJS Pipe attached with metal joints against horizontal



Direction	Coated Pipes	Stainless Pipes
X	75 Kg	75 Kg
Υ	85 Kg	85 Kg

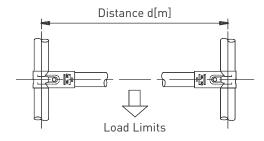
Proportional margin Load of Pipes

TECHNO PJS Pipe (T1)							
			C	l=[m]			
	1	1.25	1.5	1.75	2	2.25	2.5
LOAD	68kg	55kg	46kg	39kg	34kg	30kg	27kg

TECHNOPJS Pipe (T2)							
			C	l=[m]			
	1	1.25	1.5	1.75	2	2.25	2.5
LOAD	150kg	123kg	100kg	88kg	75kg	68kg	62kg

Test Condition

Test Speed : 5mm/min Temperature : 23°C



: 5mm/min

The proportional margin load means the maximum load within which an original shape can be recovered by removing the load.

Maximum Permissible Loads of PLACONS

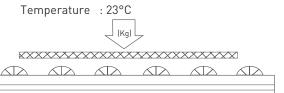
Bending Strength

PRODUCT CODE	LOAD CAPACITY
40 Series	220 Kg/m
80 Series	350 Kg/m

Strength of Wheel

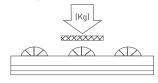
PRODUCT CODE	LOAD CAPACITY
40 Series	150 Kg/m
80 Series	200 Kg/m

• Test Condition



• Test Condition

Temperature : 23°C



Limits of temperature for actual use

The temperature for actual use of ABS Resin utilized at PIPE & JOINT is limited within -10~80°C, therefore please avoid where the temperature extents its limits, or heat or fire.

CASTERS

100X38 FIX TYPE LIGHT DUTY NYLON PU



100X38 SWIVEL TYPE LIGHT DUTY NYLON PU




100X38 LOCK TYPE LIGHT DUTY NYLON PU



100X50 FIX TYPE LIGHT DUTY NYLON PU



100X50 LOCK TYPE LIGHT DUTY NYLON PU



150X50 SWIVEL TYPE LIGHT DUTY NYLON PU



150X50 LOCK TYPE LIGHT DUTY NYLON PU




200X50 FIX TYPE WITH SPRING LOADED NYLON PU WHEEL



200X50 SWIVEL TYPE WITH SPRING LOADED NYLON PU WHEEL



200X50 LOCK TYPE WITH SPRING LOADED NYLON PU WHEEL



200X50 FIX TYPE WITH SPRING LOADED CIPU WHEEL



200X50 SWIVEL TYPE WITH SPRING LOADED CIPU WHEEL



PIPE INSERTED WHEEL



PIPE INSERTED WHEEL NYLON PU 4" X 2" SWIVEL WITH BREAK



PIPE INSERTED WHEEL



































































PALLETS & TROLLEYS

PALLETS & TROLLEYS

Our wide range of trolleys is used to handle the material on shop-floor. The trolleys are designed and manufactured as per the shape, size, weight & overall dimensions of the components to be handled. Trolleys provide simple solution of handling the component on floor level. Used in material handling in plastic, metallic, ceramic, rubber & all types of components. Trolley / Pallets serves various industries including automobile, pharmaceutical, plastic and paint and domestic-appliances industry. It is the best suitable solution for transport of material. Our simple-designed trolley requires less space. Transportation cost of component will be reduced by using the easy operated trolley which is suitable for heavy material.











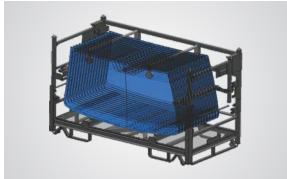







PALLETS & TROLLEYS





















OUR ESTEEMED CUSTOMERS


























































































Technovision Engineers Pvt. Ltd.

Gat No. 1559 -1560, Dehu Alandi Road, Shelar Vasti, Chikhali, Pune - 412 114.

Tel. No.: (+91) (20) 66 346 500 / 501

E-mail: contactus@technovisionengrs.com

Website: www.technovisionengineers.net, www.technovisionengrs.com